







TABLE OF CONTENTS

What is an Accountant ?

Basics of Accounting

Introduction to Accounting

> Monetory Transactions and Non-Monetory Transactions

Need for Accounting

Types of Accounts

Golden Rules of the Accounts (Rules of Debit and Credit)

> Some Important Definitions and Terms

Single Entry and Double Entry System of Book Keeping

> Types of Business Organisations

Sales Process

Purchase Process



Introduction to Payroll

Get Familier with TallyPrime Features

Home Screen

Business Data Recording

> Create Stock Items, Stock Groups and Stock Categories

Create Units

Alter or Delete Masters

Record Transactions in Different Modes / Change Mode

> Open other Options / Go To (Alt + G)

Move to Other Optoins / Switch To (Ctrl + G)



Alter or Delete Transactions

> Real Time Reports and Related TallyPrime Features

TallyPrime Features for Viewing Reports

> Print, E-mail, Fax and Export Reports

TallyPrime Features for Report Views

> TallyPrime Features for Data Entry from Reports

TallyPrime Features for Finding What You Want


Quickly complete tasks that come in-between

Quickly move to a different task

Data-Driven Actions

TallyPrime Features for Tweaking Your Setting

> Set Personal Preferences | Configuration



How to Start TallyPrime for New Users – Activate License

> How to start TallyPrime in Educational version | Try it for free

Update/Configure using Tally.ERP 9 License

Migrate to TallyPrime

Update to the Latest Release of TallyPrime

> Start Using TallyPrime for Your Business Transactions

Computer and Computerised Accounting System

> Components of Computer

Limitations of A Computer and Computerised Accounting

> Role of Computers in Accounting

Salient Features of CAS

Grouping of Accounts

Using Software of CAS

Softwares of Computerised Accounting System

Advantages of Computerised Accounting System

> Accounting Information System (AIS)

Comparison of the Manual and Computerised Accounting Systems

> Difference between Manual Accounting and Computerised Accounting



Factors Affecting the Decision of Selection an Accounting Software


Computerised Accounting

> Need and Requirements of Computerised Accounting

Basic Requirements of the Computerised Accounting System

Questions and Answers

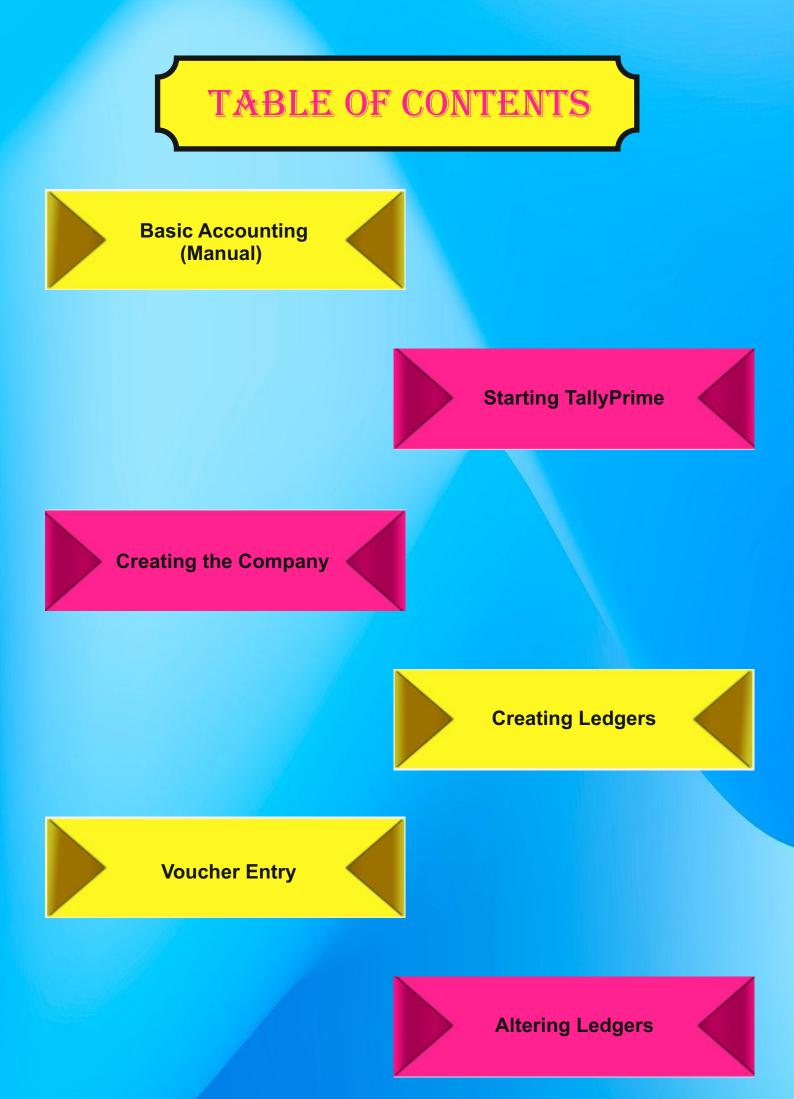
Keyboard Shortcuts in TallyPrime











Viewing the Trial Balance in TallyPrime

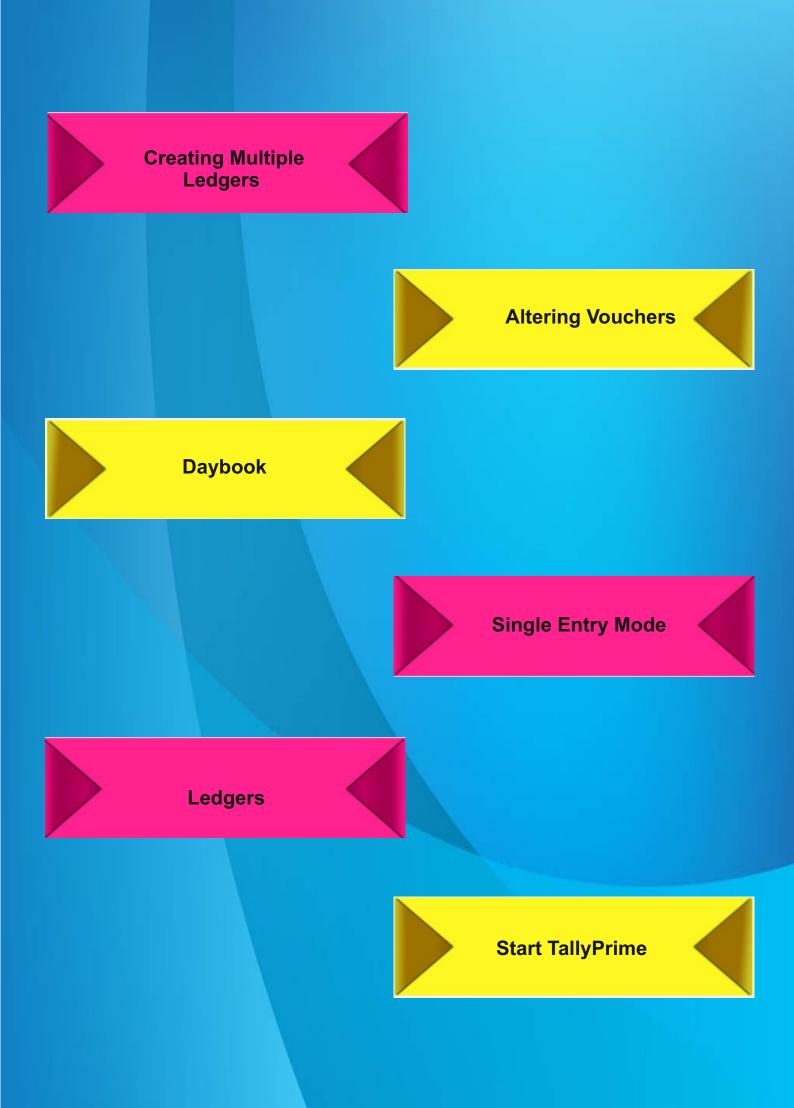
> Profit & Loss Account in TallyPrime

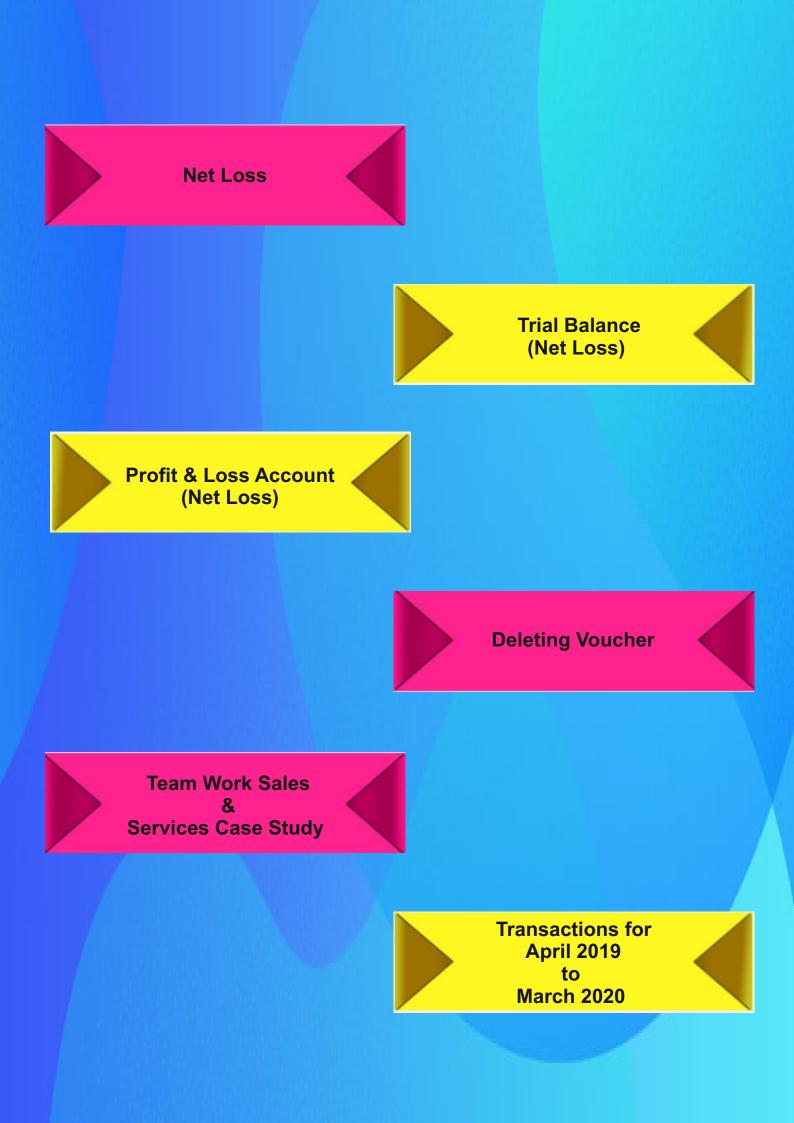
Balance Sheet in TallyPrime

Gross Loss

Trial Balance (Gross Loss)

> Profit & Loss Account (Gross Loss)







Entering Closing Stock on Physical Counting and Evaluation

Provisions

Extending the Accounting Period

Finalization of the Period April 2019 to March 2020

> The Primary Ledger - Profit & Loss A/c

List of Transactions










TABLE OF CONTENTS

Basic Inventory Transaction and Invoicing using TallyPrime

> Data Entry using Invoice Format

Grouping of Accounts

Voucher Types

Bill Wise Outstanding Receivable

> Bill Wise Outstanding Payable

Interest Calculations in TallyPrime

Interest on Loans / Advances (Asset)

Interest on Outstanding Receivables

> Interest on Loan Given (Simple Interest)

Interest on Payable & Loans with Advanced Parameters

Bank Reconciliation

Cheque printing and Post-Dated Transactions

> Using Multiple Currency -Foreign Exchange Transactions

Understanding Direct and Indirect Expenses / Incomes

> Additional Cost of Purchase

Integrate Accounts and Inventory








TABLE OF CONTENTS

Purchase Order Processing (Purchase Against Purchase Orders)

> Sales Order Processing (Sales Against Sales Orders)

Goods Receipt Note (Purchase Against Goods Receipt Note)

> Delivery Note / Delivery Challan (Sales Against Goods Delivery Note)

Purchase Return (Debit Note)

Sales Return (Credit Note)

Rejection Outward Note (Debit Note Against Rejections Outward)

> Rejection Inward Note (Credit Note Against Rejections Inward)

Reorder Level Monitoring (ROL)

> Using Alternate and Compound Units for Stock Items

Classification of Stock Items

Group Wise Stock Summary

Aging Analysis of Stock Items (Maintaining Batches)

> Multiple Godowns / Stock Location

Manufacturing Voucher Type

Cost Centre

Cost Centre Group & Categories




Using Discount, Actual and Billed Quantity & Free Sample



Price List and Price Levels

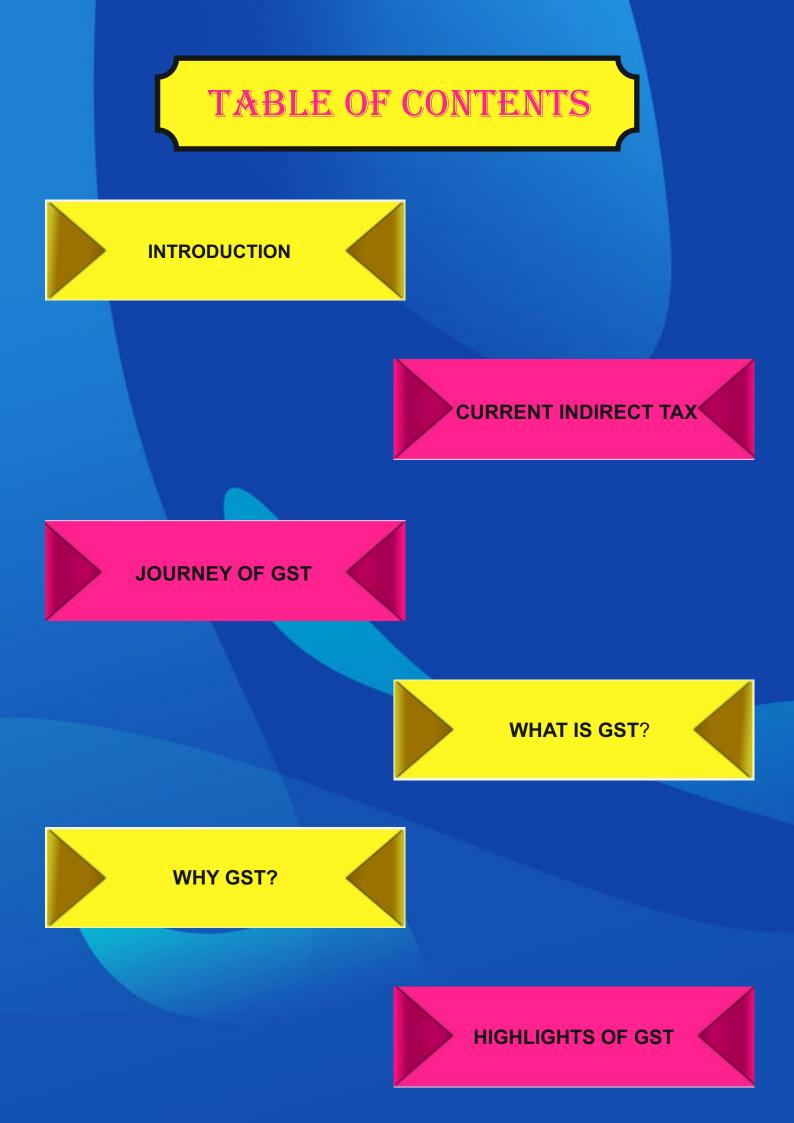
POS - Point of Sales













TAXES SUBSUMED UNDER GST

DETERMINATION OF TAX



REGISTRATION



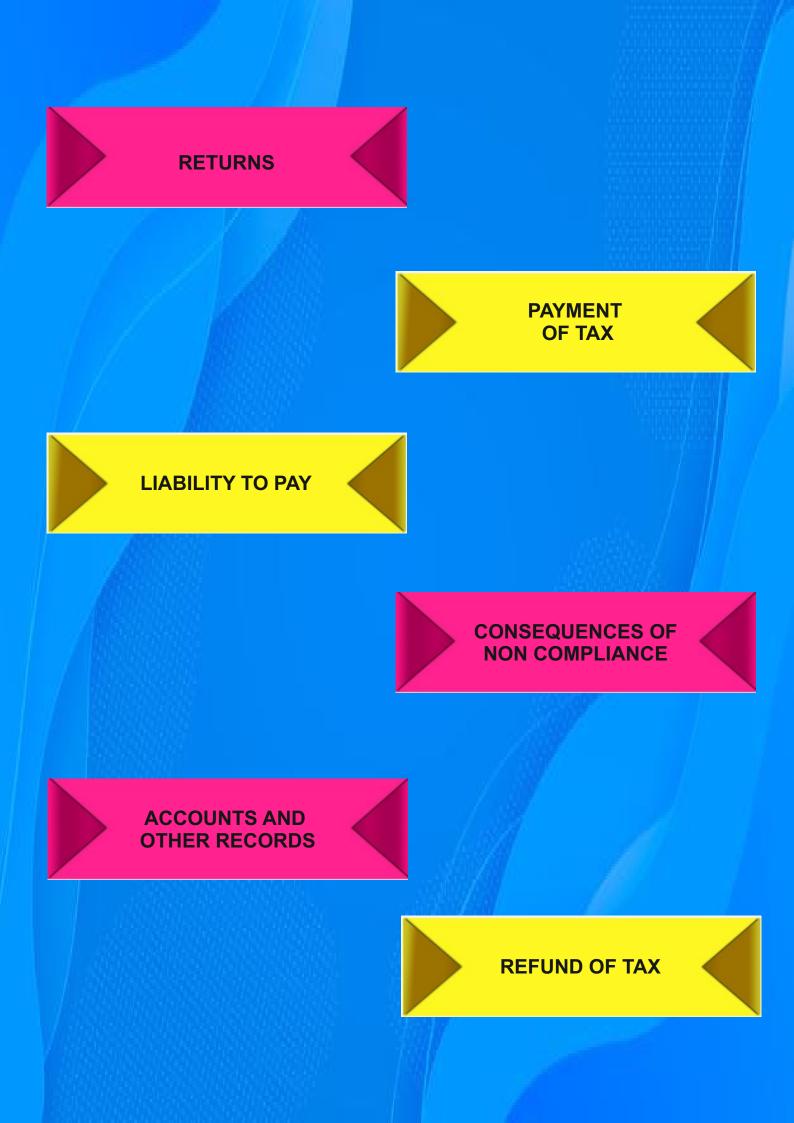


INVOICING

VALUE OF SUPPLY

UNDERSTANDING DISTINATION BASED CONSUMPTION TAX **TIME OF SUPPLY**

SUPPLY UNDER GST





INPUT SERVICE DISTRIBUTOR (ISD)

JOB WORK

NON RESIDENT TAX PAYER




COMPLIIANCE RATING



TRANSITION TO GST



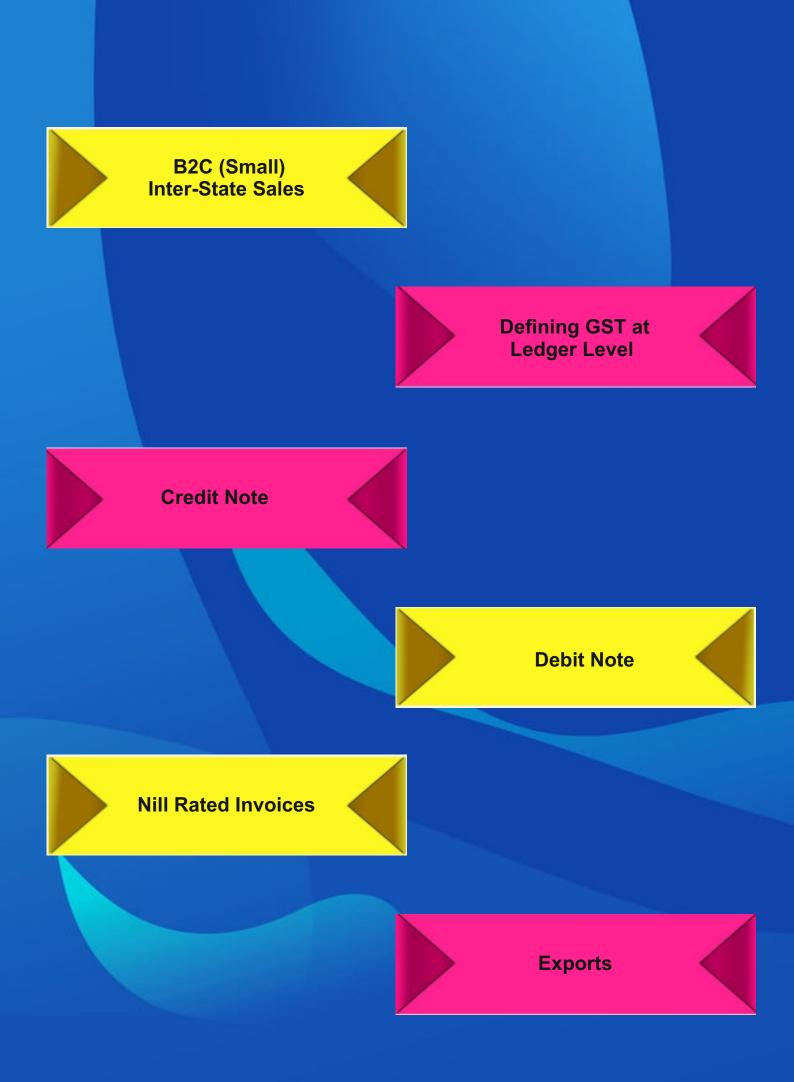












Advance Received Towards Supply of Services

Supply of Services

Import of Goods under GST

> Services received from Goods Transport Agency

GST Returns

Change in Tax Rate

Availing off Input Credit and Payment of Tax


GST Based of Item Rate

Effect of Additional Charges & Discount on Assessable Value

> Trade Discount & Round Off

eWay Bill

e-Invoicing







Payroll



Payroll in TallyPrime

Printing Reports and Documents

> E-Mailing Reports & Documents

ODBC Open Database Connectivity

> Exporting Data and Reports to be View or Edited

Exporting and Importing Data using XML

Synchronization Using IP Address (Direct Sync)


Synchronization Using Tally.NET



Browser Access to Tally Reports

> Backup & Restore of Data

Multi Lingual TallyPrime








TABLE OF CONTENTS

Assignments Xpert Volume III

Assignment 1: Lesson 1 & 2 Basic Inventory Transactions and Invoicing Assignment 2: Lesson 1 & 2 – Invoicing – Additional Assignment Assignment 3: Lesson 3 – Account Groups – Additional Assignment Assignment 4: Lesson 4 – User Defined Voucher Types Assignment 6: Lesson 5 & 6 – Bill wise Outstanding Assignment 7: Lesson 5 & 6 – Adjustment of Dishonoured Cheque Assignment 8: Lesson 7,8,9 & 10 – Interest Calculations Assignment 9: Lesson 11 – Bank Reconciliation



Assignment 10: Lesson 1 – Purchase Orders Assignment 11: Lesson 1 – Purchase Orders – Additional Assignment Assignment 12: Lesson 2 – Sales Orders Assignment 13: Lesson 3 & 4 – Receipt Note & Delivery Note Assignment 14: Lesson 1 to 4 – PO, RN, Purchase & SO, DN & Sales Assignment 15: Lesson 5 & 6 – Purchase, Sales, Debit & Credit Note Assignment 16: Lesson 7 & 8 – Rejection In, CN & Rejection Out, DN Assignment 17: Lesson 9 – Reorder level (ROL) Assignment 18: Lesson 9 – Reorder level – Additional Assignment Assignment 19: Lesson 10 – Using Alternate Unit and Compound Unit Assignment 20: Lesson 11 – Grouping & Categorization of Stock Items Assignment 21: Lesson 12 – Maintaining Batches Assignment 22: Lesson 13 & 14 Inter Godown Transfer & Manufacturing Journal Assignment 23: Lesson 15 Cost Center Assignment 24: Lesson 16 Cost Center Categories Assignment 25: Lesson 15,18 & 19 Discount, Free Item and Price list Assignment 26: Lesson 15,18 & 19 Cost Centre Discount, Free Item and Price list

Assignments Xpert Volume VII

Assignment 27: Lesson 21 & 25 Logo Printing & Quotation Assignment 28: Lesson 24 Splitting of Company Data Assignment 29: Lesson 25 Security Control Assignment 30: Lesson 2 & 3 Printing & e-mailing Assignment 31: Lesson 13 TDL (Tally Definition Language)








TABLE OF CONTENTS

Interview -Types of Interview



Preparing for the Interview Attending the Interview What to expect in the Interview?

General Interview Questions

HR Interview Questions & Answers How to face Interview? Types of Questions Quick tips before Interview Bank Interview Campus Interview Campus Interview Panel Interview Panel Interview Phone interview Etiquette How to dress for Interview? Mistakes Interview Preparation & Basic Tips Interview Body Language

Group discussion

GD- Important Tips GD- Important Parameters

What is a CV or Resume?

Things you should do while writing a CV CV Mistakes & Pitfalls to Avoid

